

RE92 CHECKMATE Dual loop controller for demanding industrial applications



- Control / logging / visualisation –all in one
- Two independent channels
- 60 control programs (30 per each channel)
- WEB and FTP servers
- Parameters logging on SD card
- Intuitive and user-friendly software

MODERN CONTROL FUNCTIONS

- independent dual loop control
- PID control, on/off, three-step control of heating-cooling, and step-by--step control
- additional Modbus Master input for reading measurements from two external devices via RS-485 (up to 10 registers per device)
- innovative SMART PID algorithm with auto-tuning function (automatic selection of PID parameters)
- the source of control signal is one of the two inputs or the sum/difference of the signal from two inputs combined
- 4 sets of PID parameters and additional set for cooling (for each loop)
- 6 types of alarm with programmable hysteresis and memory (latch function)
- digital communication RS-485 (standard), Ethernet (option)
- Gain Scheduling feature automatic PID set switching, depending on the set temperature (when the object behaves decidedly differently in various temperatures)


INTUITIVE AND USER-FRIENDLY INTERFACE

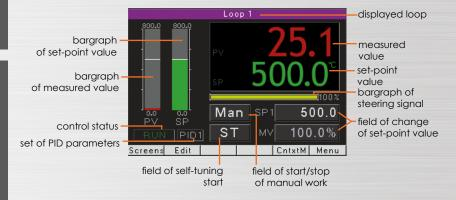
- 3.5" full-colour graphic screen with luminosity control
- menu available in English
- password-protected regulator access (4 users, 3 access levels)
- signaling a state of binary inputs and two-state outputs

Reliable control with fixed set-point

- 4 set point values switchable by the binary inputs (for each loop)
- soft-start function for set point values change, programmable increase/decrease
- also an additional input may serve as the source of set point value (input 3)

RE92 is an advanced dual loop controller for industrial use. It was designed for demanding industrial applications. RE92 can control two controlled objects independently or control two physical values in one object (e.g. in the two-zone furnaces). Thanks to the universal measuring inputs, it can be used for controlling of temperature and other physical values (e.g. pressure, humidity). Every user can update controller's software individually, thus getting access to the additional features added by the LUMEL development team.





Advanced programming Control

- 60 internal programs (30 programs per loop)
- 15 units per program
- signaling up to 6 events per unit (two-state outputs)
- selection of PID parameters for any unit
- iterations number setting (up to 9999 repetitions)



CONNECTIONS DESCRIPTION

UNIVERSAL SUPPLY

- 85...253 V a.c./d.c
- installation category III

$oldsymbol{\mathsf{M}}\mathsf{ULTI} ext{-}\mathsf{FUNCTIONS}$ outputs

- 6 relay outputs or 2 binary and 4 relay outputs
- outputs features: control, alarm, signaling events and binary output state in programming control
- the ability to directly control outputs via the digital interface

Additional input (option)

- input 0/4...20 mA, 0...5/10 V
- programmable indication range
- averaging of the measurements with programmable time filter
- functions: measurement of controled signal and set point value

OBJECT TRANSDUCERS SUPPLY

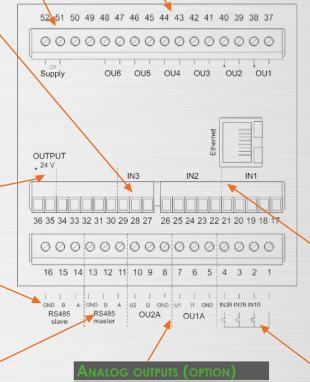
- 24 V d.c., max. 30 mA
- for external transducers and sensors

RS-485 INTERFACE SLAVE

- Modbus RTU protocol
- for the monitoring of the regulator programming

RS-485 INTERFACE MASTER

- protocoll Modbus RTU
- for reading measurements from two external devices (up to 10 registers per device)
- the read register can be used as a measuring input for the control channel



- two programmable analog output 0/4...20 mA and 0...10 V
- outputs features: control, retransmission

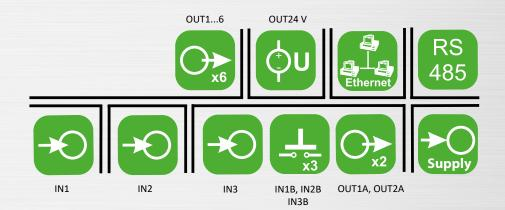
UNIVERSAL INPUTS

- 2 programmable measuring inputs (temperature sensor, 0/4...20 mA i 0...5/10 V)
- programmable indication range
- averaging of the measurements with programmable time filter

BINARY/LOGIC INPUTS

- 3 voltageless binary inputs
- inputs features: stop control, manual /automatic control, program control, relay outputs control
- 3 additional binary inputs controlled with digital interface

GALVANIC ISOLATION





TECHNICAL DATA

INPUTS			
Input type	Range	Error	Additional error
Universal main inputs 1 and	d 2		
Pt100	-200 850°C	0.2%	Compensation of wire resistance
Pt500	-200 850°C	0.2%	changes in 3-wire connection:
Pt1000	-200 850°C	0.2%	< 0.1%
Ni100	-60 180°C	0.2%	
Ni1000	-60 150°C	0.2%	Compensation of thermocouple
Cu100	-50 180°C	0.2%	reference cold junction:
Fe-CuNi (J)	-100 1200°C	0.3%	<2°C
Cu-CuNi (T)	-100 400°C	0.3%	
NiCr-NiAl (K)	-100 1372°C	0.3%	
PtRh10-Pt (S)	0 1767°C	0.5%	Ambient temperature change:
PtRh13-Pt (R)	0 1767°C	0.5%	≤ 0.1% / 10 K
PtRh30-PtRh6 (B)	0 1767°C	0.5%*	
NiCr-CuNi (E)	-100 1000°C	0.3%	
NiCrSi-NiSi (N)	-100 1300°C	0.3%	
Current (I)	0/4 20 mA	0.2% +/- 1 digit	
Voltage (U)	0 5/10 V	0.2% +/- 1 digit	
Additional input			
Current (I)	0/4 20 mA	0.2% +/- 1 digit	Ambient temperature change: ≤0.1% / 10 K
Voltage (U)	0 5/10 V	0.2% +/- 1 digit	
Resistance (R)	0 100/1000 Ω	0.2% +/- 1 digit	
Logic input	3 x voltageless		

^{*} error concerns the range: 200...1767 °C (392 ... 3212.6 °F)

	Оитритѕ	
Output type	Properties	Remarks
Relay	6/4 outputs	switching contacts, 2 A/ 230 V
Voltage transistor	0/2 outputs	0/5 V (I _{max} =20 mA)
Continuous voltage	02 outputs	010 V, $R_{load} \ge 1 k \Omega$
Continuous current	02 outputs	$0/420$ mA, $R_{load} \le 500$ Ω

DIGITAL INTERFACE		
Interface type, protocol	Mode	Baud rate
RS-485, MODBUS RTU Slave	8N2, 8E1, 8O1, 8N1	2400, 4800,9600, 19200, 38400, 57600, 115200 bit/s
RS-485, MODBUS RTU Master	8N2, 8E1, 8O1, 8N1	2400, 4800,9600, 19200, 38400, 57600, 115200 bit/s
Ethernet, MODBUS TCP Slave, FTP server, web server		

	EXTERNAL FEATURES	
Readout field	colorful display TFT 3,5"	320 x 240 pixels
Overall dimensions	external: 96 x 96 x 100 mm	panel cut-out: 92.5 x 92.5 mm
Weight	< 0.5 kg	
Protection grade	from the frontal side: IP65	from the terminal side: IP20

	RATED OPERATING CONDITIONS	
Supply voltage	85253 V a.c./d.c.	frequency: 40 <u>50</u> 440 Hz
Temperature	ambient: 0 <u>23</u> 50°C	storage: -2070°C
Humidity	< 85%	without condensation
Operating position	any	

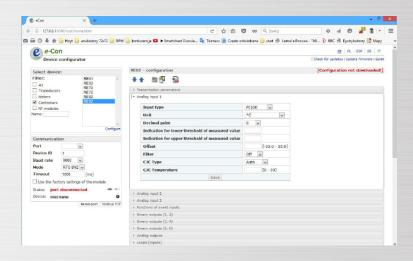
SAFETY AND COMPATIBILITY REQUIREMENTS		
Electromagnetic compatibility	noise immunity	acc. to EN 61000-6-2
	noise emissions	acc. to EN 61000-6-4
Pollution level	2	
Installation category	III	
Maximal phase-to-erth operating voltage	for supply circuit, relay outputs: 300 V	for input circuits, interface, continuous and voltage 0/5 V outputs: 50 V
Altitude above sea level	up to 2000 m	

SOFTWARE

For easy programming and devices configuration LUMEL offers one common eCon software. It is developed with expansion of the products offer.

eCon - free configuration

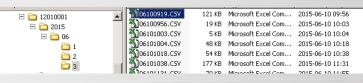
- program for remote service of RE92 configuration (by RS-485 interface)
- user-friendly saving of the configuration to file and fast copying the settings to other RE92s
- the most current version is always available on www.lumel.com.pl



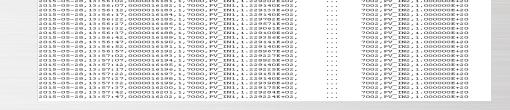
PARAMETER LOGGING

- archiving on the SD card (three independent groups of data archiving of 10 values in the group)
- archival data are available in the CSV files
- archival data could be downloaded directly from SD card, remotely via FTP server * or any web browser (web server)*
- * function available in version with Ethernet

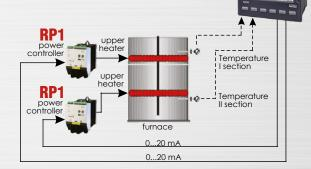




TCP



EXAMPLE OF APPLICATION



RE92



Temperature control in two-section furnace.

ORDERING CODE

Ordering Code	Description
RE92 1111100M0*	Dual loop controller RE92 2x universal input for thermocouple and resistance thermometers or for standard analog signals 6x realy output; additional input 0/420mA; 1x analog output10V or 1x 0/420mA, 3x binary output; Ethernet and RS-485 interface; transducer supply 24VDC; supply 85253 V a.c./d.c., documentation and descriptions in Polish and English, test certificate
RE92 2211100M0*	Dual loop controller RE92 2x universal input for thermocouple and resistance thermometers or for standard analog signals 4x realy output; 2 x voltage output 0/5 V (SSR) additional input 010V; 1x analog output10V or 1x 0/420mA, 3x binary output; Ethernet and RS-485 interface; transducer supply 24VDC; supply 85253 V a.c./d.c., documentation and descriptions in Polish and English, test certificate

^{*} Upon agreement, an option to order a calibration certificate for the product is available against payment. Then, in the execution code, in the place of the last character, enter the digit 2, e.g. RE92 2211100M2. The customer will then receive a standard test certificate and a calibration certificate (against payment).

SEE OTHER CONTROLLERS WITH SMART PID ALGORITHM:





LUMEL

LUMEL S.A.

ul. Słubicka 4, 65-127 Zielona Góra, Poland tel.: +48 68 45 75 100, fax +48 68 45 75 508 www.lumel.com.pl

Technical support:

tel.: (+48 68) 45 75 143, 45 75 141, 45 75 144, 45 75 140 e-mail: export@lumel.com.pl

Export department:

tel.: (+48 68) 45 75 130, 45 75 132 e-mail: export@lumel.com.pl

Calibration & Attestation:

e-mail: laboratorium@lumel.com.pl